

WHY BELGARD®?

Our purpose is to make outside your kind of beautiful. This goes beyond turning creativity and craftsmanship into lasting outdoor spaces. It means bringing your vision to life, together. Because with Belgard, you get more than just beautiful products, you get a partner to help you every step of the way.

INSPIRATION. Ignite your creativity with our online visualizer tool—designed to help you explore and experiment with different styles and design principles.

Visit: Belgard.com/Seeit

EXPERTISE. Our network of Belgard Authorized Contractors are ICPI* trained and must pass specific Belgard requirements to deliver superior craftsmanship, ensuring your outdoor space features only the most reliable work.

*Interlocking Concrete Pavement Institute

Find a contractor: Belgard.com/Locator

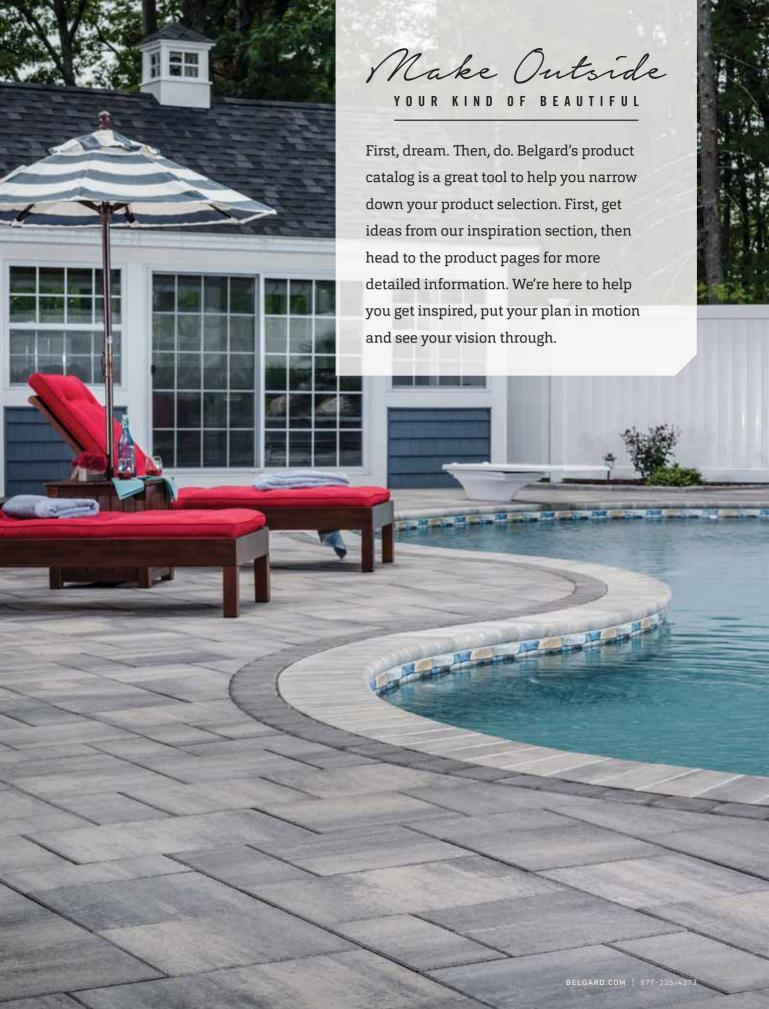
PEACE OF MIND. Not only do we stand behind our products with a lifetime limited warranty, but Belgard is also the only hardscapes company backed by the Good Housekeeping Seal for quality and assurance.

Visit: Belgard.com/GHseal and Belgard.com/Warranty

FLEXIBILITY. We offer same-as-cash financing options and payment plans to help you realize your vision on your budget. Belgard Preferred Payment is available through select Belgard Authorized Contractors and Dealers.

Visit: Belgard.com/BPP











Table of Contents

NEW & INNOVATIVE PRODUCTS04
INSPIRATION08
PAVERS & SLABS42
PERMEABLE PAVERS74
PORCELAIN PAVERS80
WALLS94
COPING, EDGERS & STEPS120
OUTDOOR KITCHENS & FIRE FEATURES132
ACCESSORIES140
TECHNICAL REFERENCE146
UNDERSTANDING THE PROCESS156

Start Dreaming

Belgard* is a place where the outdoors is always beautiful. Where the smiles never stop. Since 1995, our locally made and nationally backed products have transformed thousands of properties across North America.



Anchor Diamond Pro Pin SystemFor full product details see page 102

ANCHOR DIAMOND PRO® PIN SYSTEM


Combining durability with rich, rough-hewn beauty, the Diamond Pro Pin System is the perfect unit for your retaining wall projects. The time tested strength and integrated pin system make for easy installation.

NOON

With the appearance of reclaimed wood, the Noon family of porcelain pavers truly brings the inside to the outdoor living space. Available in four colors and two plank sizes, Noon is available to be mixed and matched to create a distinctive outdoor environment.




Noon Porcelain Pavers For full product details see page 86



RIFT

RIFT veneers are a combination of modern lines and traditional stone textures designed to provide a rich finish on walls, BBQs, kitchens and more for your outdoor space. The three-dimensional units provide movement and depth to any project making the space more inviting and providing a way to bring the indoors out.

For full product details see page 91



LAFITT TANDEM™ WALL

A revolutionary, new wall system that provides the appearance of natural stone and will complement any hardscape. The innovative, versatile Lafitt Tandem Wall system can be used to create attractive curved or straight retaining and freestanding landscape walls.

TANDEM® MODULAR GRID SYSTEM


Imagine efficiently creating outdoor living features to coordinate with the natural stone appearance of Lafitt Tandem Wall. Utilizing our modular grid system and Lafitt Tandem veneers, you can efficiently construct outdoor kitchens, benches, planters and more, with the new Tandem Modular Grid System.

MEGA-TANDEM™


Similar in style and installation to Lafitt Tandem Wall, the Mega-Tandem Wall system provides a great option for projects where scale or height limitations go beyond the Tandem platform.

MODULINE SERIES®

The modern clean lines bring a contemporary feel to your outdoors space with the Moduline paver series. These modular units and unique colors provide the ultimate flexibility in design for your patio, driveway or walkway.



Moduline For full product details see page 66

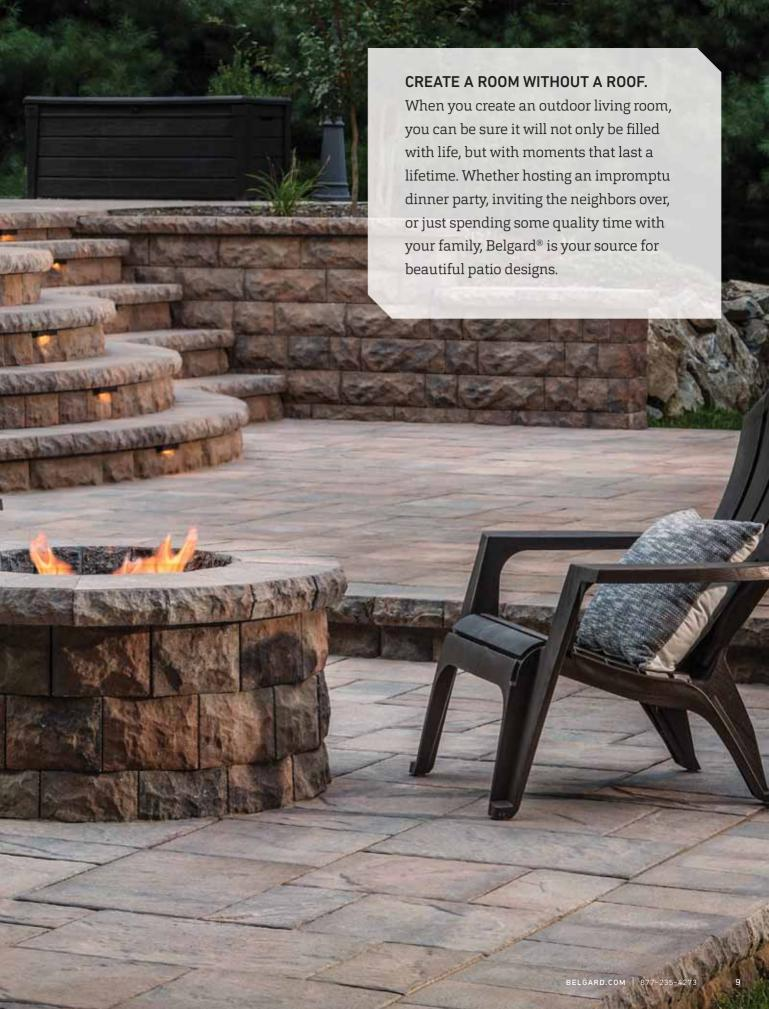


ANCHOR LANDINGS™ STEP UNIT


Developed to help you create a grand entrance, Landings is an elegant step with a quarried limestone look. It is designed with texture on the riser for a natural stone appearance with a granite like texture on the tread. The nesting feature also allows for a seamless wider landing utilizing two units.

Anchor Landings Step Unit For full product details see page 122





Patios






















Outdoor Kitchens & Fire Features





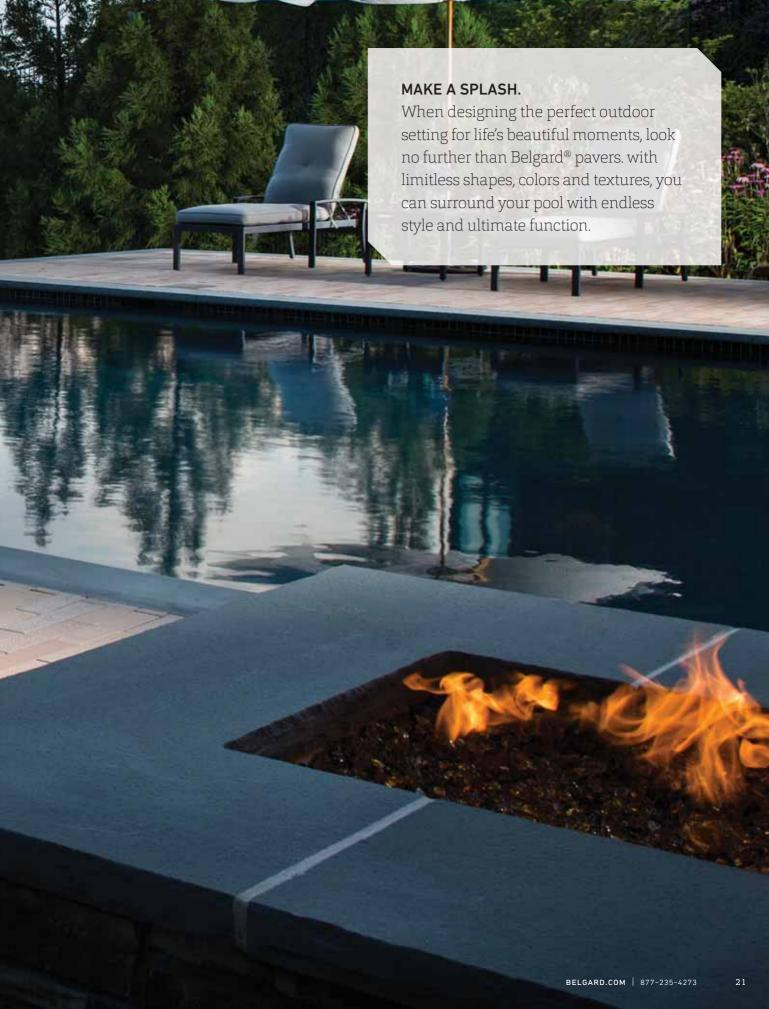













Pool Decks






















Walkways













Driveways
















Lafitt Tandem™ Wall (page 108)

Freestanding Walls & Retaining Walls

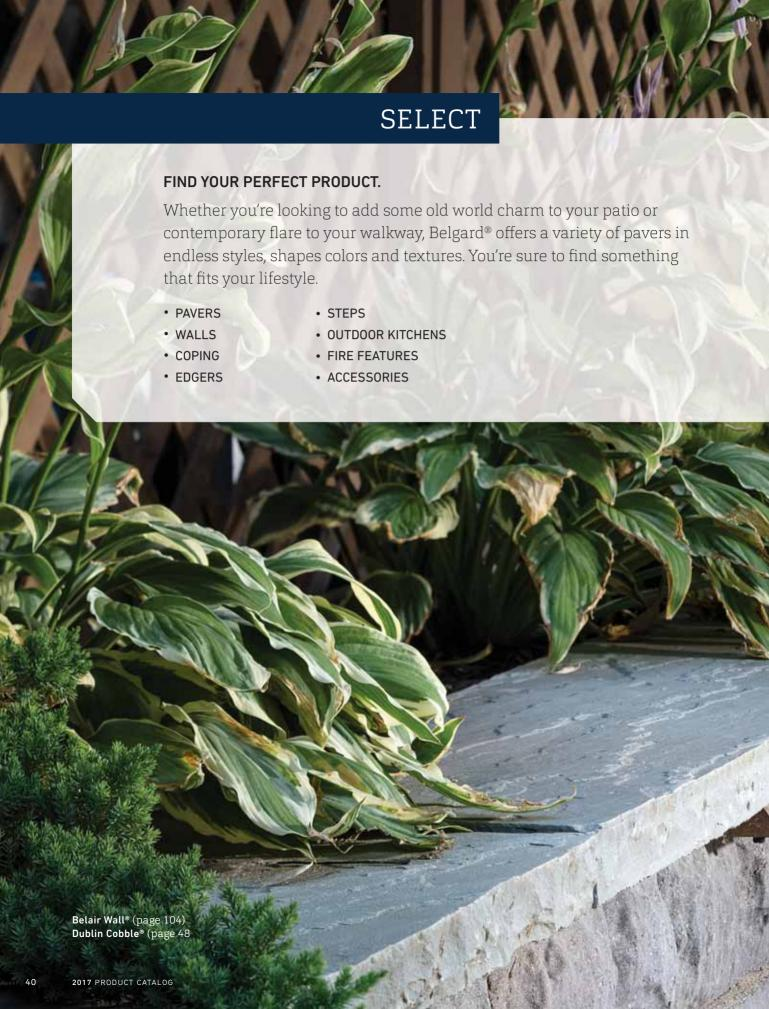












PRODUCT APPLICATIONS



Walkways



Patios



Driveways



Pools*



Fire Pits



Steps



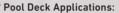
Walls




Columns




Mailbox



* Pool Deck Applications: Lighter colors are recommended. Paver surface temperatures will increase and decrease with weather conditions.







Dave the Way to Perfection.

Capture old-world charm or communicate contemporary flair Belgard® pavers are strong, durable and eco-friendly, helping you create a lasting outdoor personality.

Bergerac® 3-Piece	
& Bergerac® Circle Kit	44
Catalina™ Slate	46
Dublin Cobble®	
& Dublin Cobble® Circle Kit	48
Holland Stone	50
Lafitt® Paver	52
Lafitt® Grana Slab	54
Lafitt® Rustic Slab	56
London Cobble™	
& London Cobble™ Circle Kit	58
Mega-Arbel® &	
Mega-Arbel® Patio Slab	60
Mega-Lafitt™	62
Mega-Old World Paver™	64
Moduline Series®	66
Old World Paver™	68
Old York™	70
Hrhana® Stono	72

BERGERAC® 3-PIECE & BERGERAC® CIRCLE

APPLICATIONS









PAVER



AVAILABLE COLORS







Sable Blend

SHAPES & SIZES

SMALL

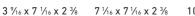
MEDIUM

LARGE









10 % x 7 1/16 x 2 3/8

CIRCLE KIT



Each circle kit results in a 6 ft. 6 in. diameter circle.



CATALINA™ SLATE

PAVER

APPLICATIONS











AVAILABLE COLORS







Danville Blend

Sable Blend

SHAPES & SIZES

3-PIECE STONE








6 x 12 x 2 3/8

9 x 12 x 2 3/8

12 x 12 x 2 3/8



DUBLIN COBBLE® CIRCLE











PAVER

AVAILABLE COLORS



Amaretto



Bella



Charcoal (Only available in 6x9)



Fossil Beige



Liberty Blend



Roman Blend



Sable Blend

SHAPES & SIZES

3-PIECE MODULAR







 $2\ ^{15}\!/_{16}\ x\ 5\ ^{15}\!/_{16}\ x\ 2\ ^{3}\!/_{8}\ \ \, 5\ ^{15}\!/_{16}\ x\ 5\ ^{15}\!/_{16}\ x\ 2\ ^{3}\!/_{8}\ \ \, 8\ ^{7}\!/_{8}\ x\ 5\ ^{15}\!/_{16}\ x\ 2\ ^{3}\!/_{8}$

*CIRCLE KIT









Each circle kit results in a 6 ft. 6 in. diameter circle.

*Only available in Fossil Beige & Sable Blend.

SMALL SQUARE



 $5\ ^{15}\!/_{16}\ x\ 5\ ^{15}\!/_{16}\ x\ 2\ ^{3}\!/_{8}$

LARGE SQUARE



8 1/8 x 8 1/8 x 2 3/8

RECTANGLE



5 15/16 x 8 7/8 x 2 3/8



HOLLAND STONE

PAVER

APPLICATIONS









AVAILABLE COLORS



Charcoal



Fossil Beige



Liberty Blend



Roman Blend



Sable Blend



Tan



Tudor Blend

SHAPES & SIZES

60 MM HOLLAND STONE




3 ¹⁵/₁₆ x 7 ⁷/₈ x 2 ³/₈

SPECIAL ORDER 80 MM HOLLAND STONE*



3 $^{15}/_{16}$ x 7 $^{7}/_{8}$ x 3 $^{1}/_{8}$



LAFITT® PAVER

PAVER

APPLICATIONS











AVAILABLE COLORS



Amaretto



Bella



Danville Blend



Sable Blend

SHAPES & SIZES

3-PIECE MODULAR





 $7 \ ^{1}\!\!/_{16} \ x \ 3 \ ^{9}\!\!/_{16} \ x \ 2 \ ^{3}\!\!/_{8} \qquad 7 \ ^{1}\!\!/_{16} \ x \ 7 \ ^{1}\!\!/_{16} \ x \ 2 \ ^{3}\!\!/_{8} \qquad 7 \ ^{1}\!\!/_{16} \ x \ 10 \ ^{5}\!\!/_{8} \ x \ 2 \ ^{3}\!\!/_{8}$




NEW IN 2017

*6X9 BORDER



6 x 9 x 2 3/8

*Only available in Sable Blend



LAFITT® GRANA SLAB

SLAB

APPLICATIONS











AVAILABLE COLORS







Danville Blend

SHAPES & SIZES

50 MM 3-PIECE MODULAR



14 1/8 x 7 3/8 x 2

Bella



14 % x 14 % x 2



14 % x 22 15/16 x 2

NEW IN 2017


60 MM 3-PIECE MODULAR







14 $\frac{7}{8}$ x 7 $\frac{7}{8}$ x 2 $\frac{3}{8}$ 14 $\frac{7}{8}$ x 14 $\frac{7}{8}$ x 2 $\frac{3}{8}$ 14 $\frac{7}{8}$ x 22 $\frac{15}{16}$ x 2 $\frac{3}{8}$



LAFITT® RUSTIC SLAB

SLAB

APPLICATIONS











AVAILABLE COLORS



Amaretto



Bella



Danville Blend



Sable Blend

SHAPES & SIZES


60 MM 3-PIECE MODULAR







14 \(\gamma_8 \times 7 \) \(\gamma_{16} \times 2 \) \(3/8 \) \(14 \) \(\gamma_8 \times 14 \) \(\gamma_8 \times 2 \) \(3/8 \) \(14 \) \(\gamma_8 \times 2 \) \(5/16 \times 2 \) \(3/8 \)



LONDON COBBLE™ & LONDON COBBLE™ CIRCLE

APPLICATIONS









PAVER

AVAILABLE COLORS



Bella



Charcoal (Only available in 6x9)



Fossil Beige



Liberty Blend



Roman Blend



Sable Blend



Tan (Only available in 6x9)

SHAPES & SIZES

SQUARE



 $6 \times 6 \times 2^{3/8}$

RECTANGLE



 $6 \times 9 \times 2^{3/8}$

CIRCLE KIT










Each circle kit results in a 6 ft. 6 in. diameter circle.



MEGA-ARBEL® & MEGA-ARBEL® PATIO SLAB

APPLICATIONS









SLAB



AVAILABLE COLORS



Fossil Beige



Sable Blend

SHAPES & SIZES

*60 MM — MEGA-ARBEL PATIO SLAB



15 3/8 x 21 x 2 3/8

*Patio Slab is not recommended for driveway application.

SPECIAL ORDER

80 MM — MEGA-ARBEL



15 3/8 x 21 x 3 3/8



MEGA-LAFITT™

PAVER

APPLICATIONS











AVAILABLE COLORS







Bella

Danville Blend

Sable Blend

SHAPES & SIZES

80 MM — 3-PIECE MODULAR










SPECIAL ORDER 80 MM — LARGE SQUARE



15 ³/₄ x 15 ³/₄ x 3 ¹/₈



APPLICATIONS

MEGA-OLD WORLD PAVER™









PAVER



AVAILABLE COLORS



Fossil Beige



Sable Blend

SHAPES & SIZES

3-PIECE MODULAR






7 ¹¹/₁₆ x 10 ¹/₁₆ x 3 ¹/₈ 10 ¹/₁₆ x 10 ¹/₁₆ x 3 ¹/₈



12 ¹³/₁₆ x 10 ¹/₁₆ x 3 ¹/₈

Larger joints between pavers allow Mega-Old World Paver to be installed as a permeable paver option.



APPLICATIONS

MODULINE SERIES®









PLANK PAVER



AVAILABLE COLORS



Desert Sand



Foundry



Graphite




SHAPES & SIZES





MODULINE 80MM





OLD WORLD PAVER™

PAVER

APPLICATIONS











AVAILABLE COLORS







Sable Blend

SHAPES & SIZES

3-PIECE MODULAR








5 1/8 x 7 3/4 x 3 1/8

5 1/8 x 10 1/4 x 3 1/8 5 1/8 x 12 13/16 x 3 1/8

Larger joints between pavers allow Old World Paver to be installed as a permeable paver option.



APPLICATIONS











AVAILABLE COLORS



Charcoal with PRO-TEC™



Sable Blend with PRO-TEC™



Summer Hill with PRO-TEC™

SHAPES & SIZES

OLD YORK




 $3^{15/16} \times 7^{1/8} \times 2^{3/8}$

Larger joints between pavers allow Old York to be installed as a permeable paver option.

PRO-TEC™

PRO-TEC product enhancement technology is an exclusive and proprietary enhancer applied to Belgard® products during the manufacturing processes. The enhancer penetrates deep into the product rendering it resistant to stains and acid rain. PRO-TEC enhancer protects each unit from the wear and tear of everyday use while enriching paver colors.



URBANA® STONE

PAVER

APPLICATIONS











AVAILABLE COLORS







Fossil Beige Sable Blend

SHAPES & SIZES

60 MM — 3-PIECE MODULAR

 $7 \% \times 3 \% \times 2 \% \times 7 \% \times 7 \% \times 2 \%$










60 MM — LARGE SQUARE



11 ¹³/₁₆ x 11 ¹³/₁₆ x 2 ³/₈







Be Water Wise & House Proud.

Eliminate standing water, reduce erosion and lower water demand with Belgard® Permeable Pavers.

Our permeable pavers filter and direct storm water, benefiting you and your community.

Aqua Roc™	76
Drainstone®	77
Eco Dublin®	78
Turfstone™	79



PERMEABLE PAVER

AQUA ROC™









AVAILABLE COLORS



Fossil Beige



Roman Blend



Sable Blend

SHAPES & SIZES

AQUA ROC



4 ½ x 9 x 3 1/8

PERMEABLE PAVERS

Permeable Pavers allow the movement of stormwater through the surface, reducing runoff and improving water quality by filtering pollutants.

DRAINSTONE®

PERMEABLE PAVER

APPLICATIONS











AVAILABLE COLORS



Liberty Blend



Roman Blend



Sable Blend

SHAPES & SIZES

DRAINSTONE



4 ½ x 9 x 3 1/8

PERMEABLE PAVERS

Permeable Pavers allow the movement of stormwater through the surface, reducing runoff and improving water quality by filtering pollutants.

PERMEABLE PAVER













AVAILABLE COLORS



Fossil Beige



Roman Blend



Sable Blend

SHAPES & SIZES

3-PIECE MODULAR







3 1/16 x 6 1/8 x 3 1/8 6 1/8 x 6 1/8 x 3 1/8

10 1/4 x 6 7/8 x 3 1/8

PERMEABLE PAVERS

Permeable Pavers allow the movement of stormwater through the surface, reducing runoff and improving water quality by filtering pollutants.

TURFSTONETM

TURFSTONE™


PERMEABLE PAVER



APPLICATIONS







AVAILABLE COLORS



Gray

SHAPES & SIZES

TURFSTONE



15 ³/₄ x 23 ⁵/₈ x 3 ¹/₈

PERMEABLE PAVERS

Permeable Pavers allow the movement of stormwater through the surface, reducing runoff and improving water quality by filtering pollutants.





Belgard® is excited to announce an exclusive new offering being added to the versatile line of outdoor paving materials. Introducing, Mirage® Porcelain Pavers, imported exclusively to the United States for Belgard. Mirage delivers authentic Italian made porcelain pavers that meet the most aggressive durability standards. Porcelain pavers can be used in a variety of applications – from creative walkways, contemporary pool surrounds and gorgeous patio areas.

Ardesie	82
Esprit	83
Na.Me	84
Nau	85
Noon	86
Quarziti 2.0	88
Stones 2.0	90
Sundeck	91
Unico	02



V1: Uniform appearance



72: Slight variation



V3: Moderate variation











STONE FINISH



ARDESIE

Spacers are recommended for all porcelain paver installations.




AVAILABLE COLORS



African Stone AD 03 NAT



Island AD 02 NAT



Vulcan AD 05 NAT

SHAPES & SIZES



23.54 x 23.54 x ³/₄



12.99 x 23.54 x ³/₄

ESPRIT

STONE FINISH














Spacers are recommended for all porcelain paver installations.



AVAILABLE COLORS







Lagos Grey EP 03 ST

SHAPES & SIZES



23.54 x 23.54 x ³/₄

NA.ME

STONE FINISH













Spacers are recommended for all porcelain paver installations.



AVAILABLE COLORS




Jura Beige NE 10 ST



Bourgogne NE 12 ST



Swiss Gray NE 20 ST



Lumnezia NE 21 ST

SHAPES & SIZES



 $23.54 \times 23.54 \times {}^{3/4}$



17.64 x 35.35 x ³/₄

NAU

WOOD FINISH









Spacers are recommended for all porcelain paver installations.



AVAILABLE COLORS







Fado NA 01 RD

Indie NA 02 RD

Zen NA 04 RD

SHAPES & SIZES





 $7.80 \times 47.17 \times {}^{3/4}$

 $11.73 \times 47.17 \times {}^{3/4}$

NOON

WOOD FINISH

APPLICATIONS











NEW IN 2017



AVAILABLE COLORS



Charcoal NN 05



Daylight NN 01




Ember NN 02



Honey NN 03

SHAPES & SIZES







11.73 x 47.17" x ³/₄



QUARZITI 2.0

STONE FINISH

APPLICATIONS












Spacers are recommended for all porcelain paver installations.



AVAILABLE COLORS



Glacier QR 01 NAT



Mantle QR 05 NAT



Mountains QR 02 NAT



River QR 04 NAT



Waterfall QR 03 NAT

SHAPES & SIZES



23.54 x 23.54 x ³/₄



17.64 x 35.35 x ³/₄



*23.54 x 47.17 x ³/₄

*Special Order for Glacier, River and Mantle

**MODULAR






11.73 x 23.54 x ³/₄ 23.54 x 35.35 x ³/₄

**Special Order For Glacier, River and Mantle



12.99 x 23.54 x ³/₄



STONES 2.0

APPLICATIONS









STONE FINISH



Spacers are recommended for all porcelain paver installations.



AVAILABLE COLORS



Chambrod SO 05 ST



Pierre Bleue Sablée SO 11 ST

SHAPES & SIZES



23.54 x 23.54 x ³/₄



 $23.54 \times 47.17 \times {}^{3/4}$



12.99 x 23.54 x ³/₄

SUNDECK

WOOD FINISH













Spacers are recommended for all porcelain paver installations.



AVAILABLE COLORS





Origin SD 01 RD

Spirit SD 03 RD

SHAPES & SIZES



11.73 x 47.17 x ³/₄



UNICO

STEP AND COPING



Spacers are recommended for all porcelain paver installations.

AVAILABLE COLORS




SIZE 12.99 x 23.54 x ³/₄


Double sided special trim

Two installation needs, a single solution. UNICO, size $12.99 \times 23.54 \times ^{3}/_{4}$, is processed on both sides, on one side it has a rounded edge and on the other a square edge.

An extremely versatile special piece, which can be used both as a step and as a special piece for swimming pools, with bullnose edge or straight edge, both colored along the side.









The Building Blocks of Greatness.

Give your garden structure and style. Create a custom fireplace, build more privacy or make additional seating with versatile freestanding and retaining wall blocks.

Anchor Aspen® Stone	96
Anchor Diamond® 9D	98
Anchor Diamond Pro®	100
Anchor Diamond Pro® Pin System	102
Anchor Diamond Pro® Stone Cut	103
Belair Wall®	104
Celtik® Wall	106
Celtik® Wall Double Sided	
& Celtik® Wall Pier Kit	107
Lafitt Tandem™ Wall	108
Tandem® Column Kit	110
Mega-Tandem™	112
U Start Base Block®	114
Versa Lok® Standard	116
Versa Lok® Weathered	117
Weston Stone® Universal Wall	118

ANCHOR ASPEN® STONE

LANDSCAPE WALL

APPLICATIONS











AVAILABLE COLORS



Fossil Beige



Sable Blend

SHAPES & SIZES

ASPEN STONE



 $4 \times 11 \times 5 \ \%$

3" UNIVERSAL CAP







APPLICATIONS

ANCHOR DIAMOND® 9D









FREESTANDING & RETAINING WALL



AVAILABLE COLORS



Bella



Sable Blend



Fossil Beige



Liberty Blend (only available in Large)

SHAPES & SIZES

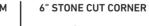


6 x 17 ³/₄ x 9

**DIAMOND 9D SMALL/MEDIUM



6 x 17 3/4 x 9





*Diamond 9D Large on 1 pallet, **Diamond 9D Small/Medium on 1 pallet,





3 x 17 1/4 / 12 x 10 3/8



†6" FSW LARGE



6 x 18/16 x 9

[‡]6" FSW SMALL/MEDIUM




6 x 6/4 x 9

6 x 12/10 x 9

†6" FSW Large on 1 pallet, ‡6" FSW Small/Medium on 1 pallet,







ANCHOR DIAMOND PRO®

RETAINING WALL

APPLICATIONS









AVAILABLE COLORS







Brittany Blend







SHAPES & SIZES

DIAMOND PRO



8 x 18 x 12

CORNER



8 x 18 x 9

4" UNIVERSAL CAP



4 x 16 / 14 x 10 ³/₈





ANCHOR DIAMOND PRO® PIN SYSTEM

RETAINING WALL









NEW IN 2017



AVAILABLE COLORS



Brittany Blend (Straight Face)



Sable Blend (Victorian Face)

SHAPES & SIZES Available in Straight Face or Victorian Face

BLOCK



8 x 18 x 12

FIBERGLASS PINS



5 L x 0.5 dia.

4" UNIVERSAL CAP



 $4 \times 16 / 14 \times 10^{3/8}$

CORNER



8" x 18 x 9



ANCHOR DIAMOND PRO® STONE CUT

APPLICATIONS







RETAINING WALL



AVAILABLE COLORS







Sable Blend

SHAPES & SIZES

LARGE UNIT



8 x 18 x 12

MEDIUM UNIT



8 x 11 x 12

SMALL UNIT

8 x 7 x 12

CORNER



8 x 18 x 9

4" UNIVERSAL CAP



4 x 16 / 14 x 10 ³/₈



BELAIR WALL®

APPLICATIONS















AVAILABLE COLORS



Bella



Silex Blend



Danville Blend



Sable Blend

SHAPES & SIZES

6" RETAINING WALL





6 x 8 x 8 6 x 16 x 8



6 x 16 x 8 w/microjoint





3 x 8 x 13 ½





6 x 8 x 1

IMPORTANT TIP FOR BASE COURSE: Due to the manufacturing process of this block, pitch the base course back slightly to keep the wall level on higher courses.

For walls over 30 inches in height, soil reinforcement is generally necessary. A qualified engineer should be consulted for design and analysis of structures.

6" FREESTANDING WALL





6 x 8 / 6 x 11 6 x 16 / 14 x 11






6 x 16 x 8

CAP



 $3 \times 7 / 8 \times 13^{1/2}$



CELTIK® WALL

RETAINING WALL









AVAILABLE COLORS



Bella





Liberty Blend



Sable Blend

SHAPES & SIZES

90 MM



3 ½ x 6 ¾ x 9









3 ½ x 17 ¼ x 9



135 MM







5 1/4 x 13 3/4 x 9

3 ½ x 13 ¾ x 9



5 1/4 x 17 1/4 x 9

CAP



3 ½ x 15 ¾ x 12

CELTIK® WALL DOUBLE-SIDED & CELTIK® WALL PIER KIT

APPLICATIONS







FREESTANDING WALL



AVAILABLE COLORS



Bella



Sable Blend



Fossil Beige



Liberty Blend

SHAPES & SIZES

90MM DOUBLE-SIDED



3 x 11 ½ / 9 ¾ 6 x 9



3 x 9 ³/₁₆ / 7 ⁵/₁₆ x 9







3 x 7 ⁵/₁₆ / 5 ⁷/₁₆ x 9

3 x 5 1/16 / 3 1/16 x 9

135MM DOUBLE-SIDED





5 1/4 x 11 1/16 / 9 3/16 x 9 5 1/4 x 9 3/16 / 7 5/16 x 9





5 1/4 x 7 5/16 / 5 7/16 x 9

5 1/4 x 5 1/16 / 3 1/16 x 9

3" PIER KIT 2' x 2' x 3'

Celtik Pier is only available in the 90mm size.. Cap sold separately.



DOUBLE-SIDED CAPPING UNIT



3 $\frac{1}{2}$ x 15 $\frac{3}{4}$ x 12

LAFITT TANDEM™ WALL


FREESTANDING & RETAINING WALL

APPLICATIONS









AVAILABLE COLORS







Bella

Danville Blend

Silex Blend

SHAPES & SIZES

LAFITT TANDEM ASHLAR UNIT 1



7 x 13 ²/₃ x 3

LAFITT TANDEM ASHLAR UNIT 2



7 x 15 ²/₃ x 3

LAFITT TANDEM ASHLAR UNIT 3



7 x 18 x 3

LAFITT TANDEM TEXTURED/SOLID UNIT



Textured Unit available in all three sizes

CAP UNIT



3 1/4 x 24 x 15


8" CONNECTING MEMBER



U START BASE BLOCK



18 1/16 x 12 x 3 1/2



TANDEM® COLUMN KIT

APPLICATIONS





Tandem Column Kit designed by Belgard® provides the natural appearance of chiseled stone that will enhance any hardscape. The innovative, versatile system can be used to create attractive, easy to install and durable columns. Great for use in residential and light commercial hardscape projects.



AVAILABLE COLORS







SHAPES & SIZES

*Tandem Column Kit includes 1 COLUMN GRID & 1 BAG OF TANDEM CONNECTORS.



Column Grid Height: 42"



Connector



Lafitt Tandem™ Ashlar Unit 7 x 18 x 3



Lafitt® Column Cap 24 x 24 (Sold Separately)



U Start Base Block® 18 7/16 x 12 x 3 1/2 (Sold Separately)




Start with Column Grid



Use connector to attach Lafitt Tandem Units to grid



Repeat step 2 and fill with 3/4" crushed rock until column is complete




MEGA-TANDEM™ WALL

APPLICATIONS



MASS SEGMENTAL RETAINING WALL (MSRW)®



AVAILABLE COLORS







Silex Blend

SHAPES & SIZES

FRONT UNIT



12 x 24 x 3

BACK UNIT



12 x 24 x 3

CONNECTORS



22 5/16 Connector Supports gravity walls up to 6'



41 5/16 Connector Supports gravity walls up to 10'

CAP UNIT




24 x 15 x 3 1/4





3 x 18 x 63/4




U START BASE BLOCK®

WALL ACCESSORY

APPLICATIONS





SHAPES & SIZES


BASE BLOCK-18 1/16 X 12 X 3 1/2

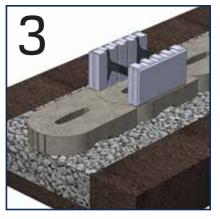


BASE BLOCK-WITH LAFITT TANDEM WALL










Prep Site

Install Base Course

Install the Wall



VERSA LOK® STANDARD

RETAINING & FREESTANDING WALL

APPLICATIONS














AVAILABLE COLORS



Sable Blend



Toffee Chocolate

SHAPES & SIZES

STANDARD



6 x 16 /14 x 12

CAP



3 ¹⁰/₁₆ x 14 x 12

VERSA LOK® WEATHERED

RETAINING & FREESTANDING WALL

APPLICATIONS













AVAILABLE COLORS



Sable Blend



Toffee Chocolate

SHAPES & SIZES

STANDARD



6 x 16 / 14 x 12

CAP



3 ¹⁰/₁₆ x 14 x 12

WESTON STONE® UNIVERSAL WALL

APPLICATIONS











FREESTANDING & RETAINING WALL



AVAILABLE COLORS



Bella



Gascony Tan*



Cotswold Mist*



Sable Blend



Fossil Beige

 ${\it *Coordinates with Elements Collection}$


SHAPES & SIZES

UNIVERSAL



4 x 12 x 8







Dive into the Details.

Whether chiseled and brawny or smooth and precise, it's the finishing touches—like driveway curbs, patio steps and pool coping—that make the final statement.

Anchor Landings™ Step Unit	122
Anglia Edger®	124
Henley Collection™ Pier Caps	125
Lafitt® Column Cap	126
Marina™ Coping	127
Valletta Edger™	128
Borders & Banding	130




ANCHOR LANDINGS™ STEP UNIT

APPLICATIONS



NEW IN 2017

STEP



AVAILABLE COLORS







Linen



Tan

SHAPES & SIZES

LANDINGS STEP

Landings Step is textured on both sides



6 x 18 x 48











AVAILABLE COLORS



Bella



Silex Blend



Bella Antiqued



Silex Blend Antiqued

SHAPES & SIZES

UNIT 1



8 x 18 x 5 1/4

UNIT 2



8 x 15 5/8 x 5 1/

UNIT 3

250

8 x 10 ½ x 5 ½



8 x 8 1/8 x 5 1

HENLEY COLLECTION™ PIER CAPS

APPLICATIONS









WET CAST CAP



AVAILABLE COLORS







Oak

SHAPES & SIZES

HENLEY COLLECTION PIER CAPS

26 x 26 x 2 ½ 28 x 28 x 2 ½ 30 x 30 x 2 ½



LAFITT® COLUMN CAP

DRY CAST CAP

APPLICATIONS









NEW IN 2017



AVAILABLE COLORS





Bella Silex Blend

SHAPES & SIZES

LAFITT COLUMN CAP



24 x 24 x 3 1/4

MARINA[™] COPING

BULLNOSE COPING











AVAILABLE COLORS



Charcoal Antiqued



Charcoal



Fossil Beige Antiqued



Fossil Beige



Sable Blend Antiqued



Sable Blend

SHAPES & SIZES

MARINA COPING



5 15/16 x 11 13/16 x 2 3/8

VALLETTA EDGER™

EDGER

APPLICATIONS









AVAILABLE COLORS



Silex Gray


SHAPES & SIZES

VALLETTA EDGER



Valletta Edger can also be stacked on top of each other to create a small Garden Wall as seen in the photo above.

8 x 3 ½ x 4 ¼



BORDERS & BANDING

DESIGN IDEAS FOR A ONE-OF-A-KIND SPACE

Visually appealing designs and accents can add interest and depth to your outdoor living area—delineating and defining your space or sections within it.

Depending on your personal desires, you may use complementary or contrasting elements to make your space distinctively yours.











Complementary COLORS & TEXTURES

Use pavers of complementary colors and textures to create a coordinated, harmonious outdoor space. Lighter tones open up an area, while darker ones make a space feel smaller and more intimate. Add depth to your space by blending pavers of similar tones. Pair pavers in the same style for complementary textures that define outdoor sections yet offer a smooth transition from one area to another.

Contrasting COLORS & TEXTURES

Combine pavers of contrasting colors and textures to create an intricate and aesthetically appealing design. Define your space by using dark paver colors to line an area of light color, or vice versa. Add depth with contrasting textures. Use pavers of different styles to pair contrasting textures to accent your outdoor area and add visual appeal.









For more design and accent ideas visit: Belgard.com/accents





Delaxation Made Simple.

Make the outdoors a little cozier with Belgard's collection of modular pre-built outdoor kitchens and fire features. With our pre-assembled tailored designs what you see is what you get, nothing is left to chance. The modularity of the system also allows for a quicker and cleaner installation process, which means you'll be cozied up by the fire by nightfall.

Bordeaux [™] Series	134
Bristol [™] Series	135
Brighton™ Series	136
Brick Ovens	137
Fire Pits	138
Tandem® Modular Grid	139



BORDEAUX[™] SERIES

SHAPES & SIZES

FIREPLACE 2'7"Dx4'3"Wx7'8"H





COLOR OPTIONS:







Sienna *Body*

Buff Midnight Accent Options

WOOD BOXES 2'11'/4"Dx3'3"Wx3'1"H per box



GRILL ISLAND2'6"Dx5'11"Wx3'5"H



BRICK OVEN42½"Dx53¼"Wx92"H



BRISTOL[™] SERIES

SHAPES & SIZES

FIREPLACE & HEARTH

Fireplace: 3'D x 5'W x 9'3"H Hearth: 2'D x 5'W x 11"H





COLOR OPTIONS:



Ashbury Haze Accent



Cotswold Mist Body

Body

Brookstone Slate Accent

WOOD BOXES 2'4"D x 3'W x 3'3"H per box



GRILL ISLAND 3'D x 6'4"W x 4'4"H



BRICK OVEN 4'D x 4'W x 8'5"H



BRIGHTON™ SERIES

SHAPES & SIZES

FIREPLACE
3'4"Dx4'4"Wx8'4"H



WOOD BOXES2'4"Dx2'8"Wx2'11"H
per box





COLOR OPTIONS:



Gascony Tan Body



Ashbury Haze Accent



Cotswold Mist Body



Brookstone Slate

Accent

ELEMENTS CART TABLE TOP

BORDEAUX™

see page 136 for product dimensions



CBO AMERICANO CART

34D x 34W x 81%H









TerraCotta Stainless Dark Roast

CBO CART MODEL-750

40D x 351/2W x 81/8H



BRISTOL™

see page 137 for product dimensions







Silver Vein Copper Vein

CBO AMERICANO COUNTERTOP

34D x 34W x 381/2H



CBO COUNTERTOP MODEL-750

40D x 351/2W x 445/8H



WESTON STONE®

FIRE PIT KIT

APPLICATIONS







AVAILABLE COLORS







Bella

Fossil Beige

Sable Blend

SHAPES & SIZES

SQUARE FIRE PIT KIT











4 x 8 x 8







ROUND FIRE PIT: **OUTSIDE IS 4'7" IN DIAMETER** STACKS UP TO 4 ROWS HIGH

SQUARE FIRE PIT: OUTSIDE IS 4' 10" STACKS UP TO 4 ROWS HIGH

METAL RING INSERT INCLUDED IN THE KIT.

Ring with cooking grate sold separately.

TANDEM® MODULAR GRID











AVAILABLE COLORS







Danville Blend

SHAPES & SIZES

LAFITT TANDEM™ ASHLAR UNITS*







CONNECTOR







MODULAR GRID


Vertical

Horizontal





*Lafitt Tandem is available in three sizes. See page 110 for reference. Units only available in 7" Height.





Sealers, Adhesives & Cleaners

Belgard® and Belgard Dealers carry a complete line of quality masonry tools and supplies, along with all the base materials needed to properly install Belgard Paving Stones and Retaining Wall Systems.


Ask your Belgard Sales Representative for a complete list of Belgard Accessories. Below is an overview of accessory options available.

- Veneers
- Edge Restraints
- Geogrid
- Polymeric Sand
- Retaining Wall Pins
- Cleaners
- Sealers
- Adhesives



HILLCREST™ STONE

ARTISAN MASONRY LIGHTWEIGHT STONE VENEERS



AVAILABLE COLORS



Aipine



Alpine & Sable - 50/50 Field Blended



Sable



Alpine & Timber - 50/50 Field Blended



Timber



Sable & Timber - 50/50 Field Blended



AVAILABLE COLORS



Glacier QR 01NAT



Mountains QR 02



Waterfall QR 03



River QR 04



Mantle QR 05 NAT

RIFT

4.13 x 17.72 x ³/₄



JOINT SAND BY TECHNISEAL®

NO DUST.† NO HAZE. NO WASTE.

NextGel™ is a revolutionary technology that radically transforms the properties and behavior of jointing sand, resulting in the first ever true "no dust†", "no haze" and "no waste" sand for a fast and clean installation

NextGel's optimal strength makes it also ideal for natural stones, textured or clay pavers and porcelain tiles.

- Heavy-sloped and high-traffic areas
- High-humidity areas and pool decks
- Commercial, residential and public projects
- False or wide joints from 1/16" to 4"





JOINTING MATERIAL • PAVER TREATMENT PRODUCTS

 $^{\dagger}\text{This}$ product contains no dust from additives.

TECHNICAL SPECIFICATIONS

EASY REFERENCE

Belgard® provides product specifications, square footage and pallet information to make planning for your project easier.

For a complete technical guide of Belgard pavers, walls and curbs visit **Belgard.com** to download a comprehensive Resource Guide.



PAVER SPECIFICATIONS

PRODUCT NAME / DIMENSIONS	LAYERS / PALLET	SQFT / LAYER	SQFT / PALLET	WEIGHT / PALLET (LBS) (DOES NOT INCLUDE PALLET)
BERGERAC 3-PIECE				
3 % 6 x 7 1/16 x 2 3/8				
7 1/16 x 7 1/16 x 2 3/8				
10 5/8 x 7 1/16 x 2 3/8				
Total	10	11.2	112	2934
BERGERAC / DUBLIN COBBLE CIRC	LE			
5 ½ x Variable x 2 ¾	5	-	51	1326
CATALINA SLATE				
6 x 12 x 2 3/8				
9 x 12 x 2 ³ / ₈				
12 x 12 x 2 3/8				
Total	10	12	120	3100
DUBLIN COBBLE 3-PIECE MODULA	R			
2 ¹⁵ / ₁₆ x 5 ¹⁵ / ₁₆ x 2 ³ / ₈				
5 ¹⁵ / ₁₆ x 5 ¹⁵ / ₁₆ x 2 ³ / ₈				
8 % x 5 ¹⁵ / ₁₆ x 2 ³ / ₈				
Total	11	11.63	127.9	3223
DUBLIN COBBLE SMALL SQUARE				
5 ¹⁵ / ₁₆ x 5 ¹⁵ / ₁₆ x 2 ³ / ₈	10	12	120	3120
DUBLIN COBBLE LARGE SQUARE				
8 % x 8 % x 2 %	11	10.9	119.9	3225
DUBLIN COBBLE RECTANGLE				
5 ¹⁵ / ₁₆ x 8 ⁷ / ₈ x 2 ³ / ₈	10	11.2	112	2912
HOLLAND STONE 60MM				
3 ¹⁵ / ₁₆ x 7 % x 2 3/ ₈	10	12	120	2940
HOLLAND STONE 80MM				
3 ¹⁵ / ₁₆ x 7 % x 3 %	8	12	96	3456
LAFITT PAVER 3-PIECE MODULAR				
3 % × 7 1/16 × 2 %				
7 1/16 x 7 1/16 x 2 3/8				
10 5/8 x 7 1/16 x 2 3/8				
Total	11	11.33	124.68	3080
LAFITT PAVER 6 X 9				
6 x 9 x 2 3/8	10	11.2	112	3095
LAFITT GRANA SLAB 50 MM 3-PIE	CE MODULAR			
7 3/8 x 14 1/8 x 2				
14 % x 14 % x 2				
22 5/16 x 14 1/8 x 2				
Total	10	11.66	116.57	2565

PAVER SPECIFICATIONS

	1			WEIGHT (BALLET (LBG)
PRODUCT NAME / DIMENSIONS	LAYERS / PALLET	SQFT / LAYER	SQFT / PALLET	WEIGHT / PALLET (LBS) (DOES NOT INCLUDE PALLET)
LAFITT GRANA SLAB 60 MM 3-PIECE	MODULAR			
7 % x 14 % x 2				
14 % x 14 % x 2				
22 5/16 x 14 1/8 x 2				
Total	10	11.66	116.57	3329
LAFITT RUSTIC SLAB 3-PIECE 60MM				
7 % x 14 % x 2 %				
14 % x 14 % x 2 %				
22 5/16 x 14 7/8 x 2 3/8				
Total	10	11.66	116.57	3329
LONDON COBBLE SQUARE				
6 x 6 x 2 3/8	10	12	120	3120
LONDON COBBLE RECTANGLE				
6 x 9 x 2 3/8	10	11.2	112	2912
LONDON COBBLE CIRCLE				
variable x 6 x 2 3/8	5	8.4	42	1029
MEGA-ARBEL PATIO SLAB 60MM				
21 x 15 % x 2 %	12	8.7	104.4	2578
MEGA-ARBEL 80MM				
21 x 15 3% x 3 1/8	9	8.69	77.4	2825
MEGA-LAFITT 3-PIECE MODULAR				
5 ¼ x 10 ½ x 3 1/8				
10 ½ x 10 ½ x 3 ½				
15 ¾ x 10 ½ x 3 ⅓				
Total	9	10.3	92.66	3411
MEGA-LAFITT LARGE SQUARE				
15 ¾ x 15 ¾ x 3 ⅓	9	10.34	93.02	3470
MEGA-OLD WORLD PAVER 3-PIECE M	ODULAR			
7 ½ x 10 ½ x 3 ½				
10 1/16 x 10 1/16 x 3 1/8				
12 ¹³ / ₁₆ x 10 ¹ / ₁₆ x 3 ¹ / ₈				
Total	8	9.62	76.94	2577
MODULINE SERIES PLANKS 60 MM				
3 x 12 %16 x 2 3/8	10	11	110	3050
MODULINE PLANKS 80 MM				
3 x 12 % 6 x 2 %	8	11	88	3344

PAVER SPECIFICATIONS

PRODUCT NAME / DIMENSIONS	LAYERS / PALLET	SQFT / LAYER	SQFT / PALLET	WEIGHT / PALLET (LBS) (DOES NOT INCLUDE PALLET)
OLD WORLD PAVER 3-PIECE MODULAF	₹			
7 ¾ x 5 x 3 1⁄8				
10 ¼ x 5 x 3 1/8				
12 ¹³ / ₁₆ x 5 x 3 ½				
Total	9	11.28	101.5	3390
OLD YORK				
3 ¹⁵ / ₁₆ x 7 % x 2 %	10	12	120	3000
URBANA STONE 3-PIECE MODULAR				
3 ¹⁵ / ₁₆ x 7 % x 2 %				
7 % x 7 % x 2 3/8				
11 ¹³ / ₁₆ x 7 % x 2 %				
Total	10	11.36	113.63	2806
URBANA STONE LARGE SQUARE				
11 ¹³ / ₁₆ x 11 13/16 x 2 ³ / ₈	10	11.65	116.5	3029
AQUA-ROC				
4 ½ x 9 x 3 1/8	8	11.25	90	3120
DRAINSTONE				
9 x 4 ½ x 3 ⅓	8	11.38	91	2821
ECO DUBLIN 3 PIECE MODULAR				
3 ⁷ / ₁₆ x 6 % x 3 ½				
6 % x 6 % x 3 %				
10 ¼ x 6 % x 3 ½				
Total	8	11.45	91.6	3022
TURFSTONE				
15 ¾ x 23 ½ x 3 ½	8	13.38	107	2247

NOTES			

COPING EDGERS & STEPS SPECIFICATIONS

PRODUCT NAME / DIMENSIONS	LAYERS / PALLET	SQFT / LAYER	LNFT / PALLET	SQFT / PALLET	WEIGHT / PALLET (LBS) (DOES NOT INCLUDE PALLET)
ANCHOR LANDINGS STEP UNIT					
6 x18 x 48	2	-	8	-	400 lbs each piece
ANGILA EDGER					
8 x 18 x 5 ¼					
8 x 15 % x 5 ¼					
8 x 10 ½ x 5 ¼					
8 x 8 ½ x 5 ¼					
Total	3	-	69.75		2700
HENLEY COLLECTION PIER CAPS					
26 x 26 x 2 ½					
28 x 28 x 2 ½					
30 x 30 x 2 ½					
Total		-			
MARINA BULLNOSE COPING					
5 ¹⁵ / ₁₆ x 11 ¹³ / ₁₆ x 2 ³ / ₈	4	-	84		2124
VALLETTA EDGER					
8 x 3 ½ x 4 ¼	6	-	216		2760

NOTES		

WALL SPECIFICATIONS

PRODUCT NAME	UNIT HEIGHT	UNIT WIDTH (FRONT)	UNIT WIDTH (BACK)	UNIT DEPTH
ANCHOR ACRENICTONS		(11(01(1)	(BACK)	
ANCHOR ASPEN STONE	4	11 ⁵ /8	-	7
ANCHOR DIAMOND 9D LARGE	4	11 78		<u>'</u>
7.11.01.01.01.01.01.07.02	6	17 3/4		9
ANCHOR DIAMOND 9D SMALL/MEDIUM				
	6	17 ¾		9
	6	11 ⁷ /8		9
Total				
ANCHOR DIAMOND 9D 3" UNIVERSAL CAP				
	3	17 1/4	12	10 3/8
ANCHOR DIAMOND 9D 6" STONE CUT CORNER				
	6	18		9
ANCHOR DIAMOND 9D 6" FREESTANDING WALL				
	6	18	16	9
	6	12	10	9
TOTAL	6	6	4	9
ANCHOR DIAMOND 9D COLUMN				
ANCHOR DIAMOND 70 COLUMN	6	18		9
ANCHOR DIAMOND PRO	Ü	10		,
	8	18		12
ANCHOR DIAMOND PRO CORNER				
	8	18		9
ANCHOR DIAMOND PRO 4" UNIVERSAL CAP				
	4	16	14	11
ANCHOR DIAMOND PRO PIN SYSTEM BLOCK				
	8	18		12
ANCHOR DIAMOND PRO PIN SYSTEM FIBERGLASS PIN	S			
5 L x 0.5 dia.				
ANCHOR DIAMOND PRO STONE CUT LARGE UNIT	1			
	8	18		12
ANCHOR DIAMOND PRO STONE CUT SMALL/MEDIUM L	1	5	4.4	10
ANCHOR DIAMOND PRO STONE CUT CORNER	8	7	11	12
ANCHOR DIAMOND PRO STONE COT CORNER	8	18		9
BELAIR WALL 6'' RETAINING WALL	0	10		7
BEENIN WALL O REPAINING WALL	6	16		8
	6	16		8
	6	8		8
Total				

LAYERS / PALLET	PIECES / PALLET	SQFT / LAYER	SQFT / PALLET	WEIGHT / PALLET (LBS) (DOES NOT INCLUDE PALLET)
	120			2760
5	60	8.88	44.4	3120
4	48	-	-	2124
4	40	-	-	4060
4	48	-	48	3552
3	36	-	54	3636
6	72	-	-	3584
4	48		48	3552
	40		40	3332
4	-	12	48	4284
4	12	12	48	3552
3	36	-	-	3720
3	60	10	30	2300

WALL SPECIFICATIONS

PRODUCT NAME	UNIT HEIGHT	UNIT WIDTH (FRONT)	UNIT WIDTH (BACK)	UNIT DEPTH
BELAIR WALL 6" FREESTANDING WALL				
	6	8	6	11
	6	16	14	11
Total				
BELAIR WALL CORNER / COLUMN				
	6	16		8
BELAIR WALL CAP				
	3	7	8	13 ½
BELAIR WALL END				
	6	8		11
BELAIR WALL CAP END				
	3	8		13 1/2
CELTIK WALL 90MM				
	3 ½	17 ¼		9
	3 ½	13 ¾		9
	3 ½	10 1/4		9
	3 ½	6 3/4		9
Total				
CELTIK WALL 135MM				
	5 ¼	17 ¼		9
	5 1/4	13 ¾		9
	5 1/4	10 1/4		9
	5 1/4	6 3/4		9
Total				
CELTIK WALL CAP				
	3 ½	15 ¾		12
CELTIK WALL DOUBLE-SIDED 90MM FREESTANDING				
	3 ½	11 1/16	9 3/16	9
	3 ½	9 3/16	7 5/16	9
	3 ½	7 5/16	5 7/16	9
7	3 ½	5 7/16	3 %16	9
Total				
CELTIK WALL DOUBLE-SIDED 135MM FREESTANDING	F.44	11.11	0.34	
	5 1/4	11 1/16	9 3/16	9
	5 1/4	9 3/16	7 5/16	9
	5 1/4	7 ⁵ / ₁₆	5 7/16	9
Tabel	5 1/4	5 7/16	3 %16	9
Total				

LAYERS / PALLET	PIECES / PALLET	SQFT / LAYER	SQFT / PALLET	WEIGHT / PALLET (LBS) (DOES NOT INCLUDE PALLET)
3	36	6	18	1684
2	20	-	-	1242
2	36	-	-	999
	42	-	-	1620
7	-	4.6	32.2	3321
5		6.94	34.7	3594
0	//			2/01
8	64	-	-	3681
8	-	4.44	35.52	3498
5	-	6.66	33.3	3302

WALL SPECIFICATIONS

PRODUCT NAME	UNIT HEIGHT	UNIT WIDTH	UNIT WIDTH	UNIT DEPTH
		(FRONT)	(BACK)	
CELTIK WALL DOUBLE-SIDED CAPPING UNIT	2.1/	15.07		1.0
CELTIV WALL DIED WIT (SOUN)	3 ½	15 ¾		12
CELTIK WALL PIER KIT (90MM)	3'	2'		2'
LAFITT TANDEM WALL ASHLAR WALL UNIT	3	Ζ		2
LAFTIT TANDEM WALL ASHLAR WALL ONTI	7	13 2/3		3
	7	15 2/3		3
	7	18 ½		3
Total		12,12		-
LAFITT TANDEM WALL ASHLAR LARGE/COLUMN UNIT				
	7	18 ½		3
LAFITT TANDEM WALL TEXTURED SOLID				
	7	18 ½		3
LAFITT TANDEM WALL CAP				
	3 1/4	24		15
MEGA-TANDEM FRONT UNIT	,			
	12	24		3
MEGA-TANDEM BACK UNIT				
	12	24		3
MEGA-TANDEM CONNECTORS	1			
22 5% Connector Supports gravity walls up to 6				
41 5/16 Connector Supports gravity walls up to 10' MEGA-TANDEM COPING CAP				
MEGA-TANDEM COPING CAP	3	18	-	6 1/4
U START BASE BLOCK	3	10		0 74
O STAILL BASE BESSIL	3 ½	19	19	12
VERSA-LOK STANDARD				
	6	16	14	12
VERSA-LOK STANDARD WEATHERED				
	6	16	14	12
VERSA-LOK CAP				
	3 ¹⁰ /16	14		12
WESTON STONE UNIVERSAL				
	4	12		8
WESTON STONE CIRCLE FIRE PIT KIT				
	4	12		8
WESTON STONE SQUARE FIRE PIT KIT				
	4	12		8

LAYERS / PALLET	PIECES / PALLET	SQFT / LAYER	SQFT / PALLET	WEIGHT / PALLET (LBS) (DOES NOT INCLUDE PALLET)
6	72			3253
-	48 *This is a Kit	-	-	1420
6	90		70.1	2082
,			F0.4	
6	70		70.1	1350
-	32	-		2990
8	48	-	96	3028
8	48		96	3028
	32		48	
7	56			2912
/				
4	48	-	-	4080
4	48	-	-	3936
9	72	-	-	3600
6	120	-	-	3246
6	48	-	-	1525 (without insert)
6	48	-	-	1298 (without insert)

Understanding the Process

Belgard® will improve the beauty and value of your home. But like any construction project, it's worthwhile to have as much information as possible before you begin the process. With that in mind, this next section is dedicated to helping you make the best decisions and understand what to expect before you get started with your project.

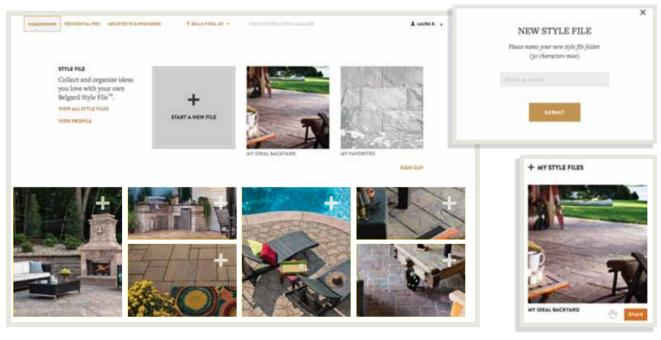


Inspiration

Every project begins with an idea, a dream. Belgard® products are designed to last the lifetime of your home, so before you begin it's important to explore the options that are available. Learn whats possible so that you can develop and nurture that dream into an outdoor space that truly mirror your personal style.

Create Your Online Style File

With your **Belgard Style File™**, you can peruse our Belgard.com inspiration galleries to collect and organize the outdoor hardscape ideas that speak to you. Gathering images of your dream patio or outdoor space will illuminate and help define your ultimate design. Later, you can share your Style File with your contractor to bring your hardscaping ideas to life. Visit **Belgard.com/style_file**



Create and name multiple Style Files to organize images and products in various ways. For example, make one Style File for "Fire Pit Ideas" and another for "Outdoor Kitchens", whatever is important to you. Simply click on any plus sign throughout the website to add a product or image to one of your Style Files. Every Style File can be saved online and shared through email or social media.

Looking for More Inspiration?

In addition to the Belgard Style File, Belgard provides a variety of other avenues to help nurture your dream so you can design and create the ideal outdoor living space. In addition to this catalog, Belgard offers a free Idea Book, which can be ordered from Belgard.com, that offers pages of exquisite outdoor living designs. We also invite you to visit our Pinterest and Facebook pages for a showcase of online design ideas. And for a variety of tips on both designing and living in your outdoor living space, visit the "Outdoor Living by Belgard" blog at **Belgard.com/blog**.

Outdoor Design Basics

Creating your outdoor space begins with navigating through the variety of products you have to choose from. The fun starts with narrowing those products down based on a few personal style choices to bring your ultimate product selection into focus. Below is a simple guide on what style cues to consider when choosing your hardscape products:

Colors

Pavers come in neutral and natural tones such as grays, tans, reds, ivories and blends of each. They can work to complement or harmonize with your existing color schemes. Pick what you love, but also understand your vision so you pick tones with intent.



Shapes

Paver shapes have evolved over time. Once simple rectangular stones, they now come in a wide assortment of sizes and shapes that can be mixed to look natural or to create geometric patterns. Belgard specializes in irregular shapes that combine to form a less structured stone or flagstone appearance.



Textures

Paver textures can help you subtly accent your design scheme. Our pavers come in several different textures —including smooth and contemporary options, natural stone textures and rustic antiqued textures.



Borders & Accents

Once you have selected your primary paver, don't forget to finish the space with borders and accents. You can really show your style and choose to match, complement or contrast your primary paver selection. Have fun with the process and make your space one-of-a-kind.



Visualize Your Project

Belgard's online **Project Visualizer** allows you to be your own hardscape designer. Choose from our image library of patios, driveways and walkways, or upload your own photo to experiment with paver styles and colors and explore an infinite number of design possibilities.

Option 1: Using the Image Library

Select an image, then simply click on a paver field to highlight it and change the paver style, color or laying pattern. It's as simple as pointing and clicking, with easy-to-understand navigation.

Option 2: Create Your Own Design

Upload a photo of your driveway or backyard, then follow the toolbox instructions to outline and create fields where you'd like to install pavers. Experiment with a variety of paver styles and colors, create contrasting borders, vary the laying patterns – have fun creating your own design!

Save & Share Your Designs

Additional tools allow you to save and compare different versions, as well as share your ideas through email or social media.

Ready to "Visualize" Your Backyard Makeover? Visit Belgard.com/Seeit



Project Phasing

If you have a large project and would like to phase out construction over time, be sure to plan the entire design before you get started so that you can plan for any future electrical, plumbing or drainage needs.



Belgard® Preferred Payment

Instead of phasing the project out over months or years, talk to a **Belgard Authorized Contractor or Dealer** about building now and paying later with same-as-cash financing that allows you to spread out the expenditure instead of the construction. There are often construction economies that can be achieved by doing the entire project at once, which could save you both money and time. Plus, you get to start enjoying your dream outdoor living space much sooner!

Selecting a Contractor

A hardscape project is an important investment in your home, and selecting the right contractor is a critical decision. Don't be afraid to ask a lot of questions. It's important that you get to know your contractor so that you can work together as a team to create your ideal outdoor living space.

What to Ask

- Installing hardscapes is a SPECIALIZED SKILL that requires training and experience. Inquire about specialized certifications and training from organizations like the Interlocking Concrete Paver Institute (ICPI). All **Belgard® Authorized Contractors** are required to have at least one team member who is ICPI certified and must meet annual requirements to maintain the company's "authorized" status.
- Ask for CUSTOMER REFERENCES and to see photos of past projects, both for design ideas
 and to get a sense of the contractor's level of creativity, expertise and work ethic. Ask
 for an address or two and check out the workmanship up close, with the homeowner's
 permission of course.
- Determine upfront which aspects of the project the contractor can handle. Will their team manage aspects like LANDSCAPING, PLUMBING, IRRIGATION AND LIGHTING or will you be expected to handle this separately?
- Be sure to get a complete understanding of PAYMENT TERMS and estimated start date and turn-around time.
- It important to hire a contractor who can provide PROOF OF INSURANCE and is able to guarantee their work for a period of at least one year after the installation.

Cł	necklist for	Contractor:		
	Industry Certifica	tion (ICPI, NCMA, SRW)		Work Schedule
	Proof of Insurance			Price Estimate
	Workmanship Guarantee (at least one year)			Scope of Work/Contract
	Business License/Contractor's license (where applicable)			Referrals
To find a Belgard Authorized Contractor or Dealer visit Belgard.com/locator				

What to Expect

Before breaking ground, it's important to see a design sketch so that you and the contractor are both on the same page. If your contractor uses the **Belgard® Design Studio**, you can see photorealist 3-D images, which will give you an idea of how your space will look.





The Belgard Design Studio can transform photos of your space and a design sketch from your contractor into realistic imagery of your future outdoor living space, taking into account existing structures and landscaping, as well as future furniture placement and lighting. To see samples of existing 3-D designs, visit **Belgard.com/DesignStudio**.



Project Considerations & Timeline

All outdoor projects are subject to weather conditions, so even with the best plan, there could always be delays. The timeline for your hardscaping project depends on several factors including the size and scale of the project, permitting needs (which vary by municipality), and the acceptance of any community organizations, such as homeowner associations or architectural review boards. It's also a good idea to check with your contractor to ensure that all items being installed are readily available and don't require a long lead time.

All things considered, the general project should be conducted in phases, which include but are not limited to: demolition, site preparation, base material installation, bedding sand installation, hardscape installation, joint sand installation, and then followed by additional paver cleaning and sealing. Be sure to discuss any construction phases that might be disruptive to your neighbors so that you can communicate that information to them as needed.

After the installation, be sure to do a final walk-through with your hardscape contractor to ensure that everything covered in the contract is complete, and you are satisfied with the work.

Installation Process

Paver installations require that the designated area is cleared by removing any existing grass or plants and digging an area deep enough to account for the base layer, sand and pavers.



BASE

Pavers are installed on a compacted granular aggregate which should be between 4 and 6 inches deep. The depth of the base layer is influenced by the soil type and application. The base layer should be leveled and compacted firmly, and will safeguard against the pavers shifting or settling.

BEDDING SAND

Once the base is in place, a layer of sand is added and leveled or screeded. Bedding sand plays a critical role in ensuring proper interlock between the pavers and allowing for a smooth surface. Bedding sand should be at least 1-inch deep and spread evenly across the base material.

JOINT SAND

Pavers are laid on top of the leveled sand. Joint sand is then swept into the joints between the pavers, and a compactor can be used to ensure the sand is evenly distributed into the joints. Joint sand helps to further lock the pavers in place and plays a critical role in keeping debris and weeds out of the joints.

Product Quality

Belgard's manufacturing processes are world-class, using only quality materials to produce hardscapes that resist breaking and fading and will provide lasting beauty for your home. We proudly stand behind our products with a lifetime transferable limited warranty. You can relax knowing that once your Belgard® hardscape is installed by an authorized contractor, it's warrantied for as long as you own your home. The warranty can also a transferable asset when you sell your home.

Visit Belgard.com/GHWarranty



Good Housekeeping Seal

Belgard is the only hardscape manufacturer to be backed by the Good Housekeeping Seal, the most recognized distinction of product quality in the home improvement industry. In addition to the limited lifetime warranty through Belgard, Good Housekeeping offers a limited two-year warranty on all products that carry the Seal.

Long Term Care & Maintenance

Even though Belgard® pavers are extremely durable and come with a lifetime structural warranty, seasonal maintenance is encouraged to preserve the beauty and integrity of your hardscape installation

GENERAL MAINTENANCE

- Clean your pavers each Spring with a coarse-bristle "stable" broom and a paver cleaner to keep them looking like new
- Some weeds, if left unaddressed, can shift pavers apart over time. Be sure to periodically apply a granular weed preventative between joints as a part of your paver maintenance routine.
- Be careful when cleaning your Belgard pavers with power washers as the force of the spray can expose the aggregate under the paver's surface.

CLEANING

- Before applying any paver cleaning solution to your hardscape, test a small inconspicuous area first to be sure you get the desired results.
- Be sure to read and follow the directions printed on container labels for cleaning solution use, application, precautions and first aid. Always rinse the solution off thoroughly after use.
- In the event of an oil spill, act to remove it promptly with granular oil absorbent. Spills should be soaked up, not rubbed. Rubbing will drive the stain deeper into the concrete.

PROTECTING

- De-icing substances, when used in proper amounts, should not damage pavers; however, they may accelerate surface wear on some paver styles. Use them in moderation.
- Sealers should not be applied more than once in three years, to a maximum of two applications. Too many applications will create a film on the surface, which may discolor in sunlight.
- The joints between paving stones are the most vulnerable areas of any installation. Keep these joints topped off with jointing sand to prevent the sand-bedding layer below from deteriorating, causing the pavers to shift.

Techniseal®

Part of the Oldcastle® family of architectural products, Techniseal has been a world leader in the field of jointing sand and paver maintenance products for over 30 years. Inventors of the polymeric sand category, Techniseal has long been the preferred jointing material used with installations of Belgard pavers. In addition, Techniseal offers a number of cleaning and sealing products to ensure the lasting beauty of your Belgard installation for years to come.

PERMEABLE PAVERS

Permeable pavers can be maintained in much the same way as standard pavers. The primary difference is that instead of using joint sand, permeable paver joints are filled with tiny aggregate that allows rainwater to drain into the joints. If the joints have become clogged with debris, affecting water infiltration, the joints should be vacuumed and re-jointed with aggregate.





ABOUT US

At Belgard®, our uncompromising quality and craftsmanship sets the standard for hardscapes, landscape design and innovation. Our products combine weather-resistant beauty and long-lasting durability to create captivating outdoor spaces that last for decades with minimal maintenance. And our remarkably natural look and feel is unrivaled in the industry.

Since 1995, our locally made and nationally backed products have transformed thousands of residential and commercial properties across North America. With more shapes, styles and textures than any other brand, Belgard's outdoor living paving and wall products aren't just functional, they infuse outdoor spaces with distinctive atmosphere and style.

Every day, our network of Belgard Authorized Dealers and Contractors helps customers realize their outdoor dreams. And every year, we strive to improve our product and service offerings by dedicating more than 20,000 hours to research and development. By staying ahead of design trends, we are able to provide design-forward products that homeowners envision for their backyard spaces.

All of our outdoor products—when installed by a Belgard Authorized Contractor—are covered by a transferable lifetime limited warranty. That's just part of our commitment to lasting outdoor beauty.

Let today be the start of something new...

Stay connected with Belgard for design inspiration, entertaining ideas, contests, recipes and more.

Belgard.com/Enews

f Facebook.com/BelgardHardscapes

YouTube.com/BelgardHardscapes

Belgard.com/Blog

Pinterest.com/Belgard

Twitter.com/Belgard

PEACE OF MIND, GUARANTEED

Lifetime Transferable Limited Warranty

Oldcastle Architectural, Inc. ("Belgard") is proud to inform you that all of our interlocking concrete paver and retaining walls ("Products") meet and/or exceed the requirements of ASTM C-936 and ASTM C-1372. Belgard guarantees its Products against these standards for the lifetime of the Product defined by ICPI. This guarantee does not apply to splitting, chipping or other breakage that could be caused by impact, abrasion or overloading. This warranty is transferable. *The original proof of purchase is required*.

This warranty is only valid if the material is installed under the guidelines of the ICPI (www.ICPI.org), The NCMA (www.ncma.org) or the Belgard Installation Guideline Manual. Improper installation voids this warranty. This warranty is for residential applications only and does not apply to commercial applications. It is recommended that the job is installed by a Belgard Authorized Contractor who guarantees their workmanship for a minimum of 2 years from the date of install.

For warranty service, contact Belgard at 1-800-BELGARD. A service representative will investigate your claim within 10 business days. If the Belgard Product fails to meet the specifications, Belgard will replace the defective product at no charge. Color matching cannot be guaranteed. Belgard will not be responsible for any replacement labor, consequential damages or incidental damages. THIS WARRANTY GIVES YOU SPECIFIC LEGAL RIGHTS, AND YOU MAY ALSO HAVE OTHER RIGHTS WHICH VARY FROM STATE TO STATE. SOME STATES DO NOT ALLOW FOR THE EXCLUSION OR LIMITATION OF INCIDENTAL OR CONSEQUENTIAL DAMAGES, SO THE ABOVE LIMITATION OR EXCLUSION MAY NOT APPLY TO YOU.

For more information, please visit us at: **Belgard.com/GHseal** and **Belgard.com/Warranty**



BELGARD®

ANCHOR SOUTH - AN OLDCASTLE® COMPANY

2630 Conway Road | Odenton, MD 21113 866-259-9473

© Copyright 2017 Oldcastle. All Rights Reserved. BEL16-332

